

## Methodology:

The age of the **active cases** and **adjourned sine die cases\*** = cases that are currently on-going for over 24 months before the Court, measured as the number of days from filing to the time of measurement.

The Court is monitoring both civil and criminal matters from all level of court, below is the list of cases included in the monitoring of ageing list;

Civil Cases	Criminal Cases					
Court of Appeal Civil (COACV)	Court of Appeal Criminal (COACM)					
High Court Civil Appeal (HACV)	High Court Criminal Appeal (HACM)					
High Court Civil Suit (HCCS)	High Court Criminal Trial (HCCT)					
Originating Summon (OS)	Criminal Motion (CM)					
Originating Motion (OM)	Intermediate Court Criminal Trial (ICCT)					
Intermediate Court Civil Suit (ICCS)	Magistrates Court Criminal Trial (MCCT)					
Intermediate Court Civil Suit - Commercial	Road Traffic Arrest (RTA)					
(ICCS/COM)						
Magistrates Court Civil Suit (MCCS)						
Bankruptcy:						
a. Creditors Petition (BCY/CP)						
b. Debtors Petition (BCY/DP)						
c. Involuntary Company Winding Up						
(BCY/ICWP)						
d. Voluntary Company Winding Up						
(BCY/VCWP)						

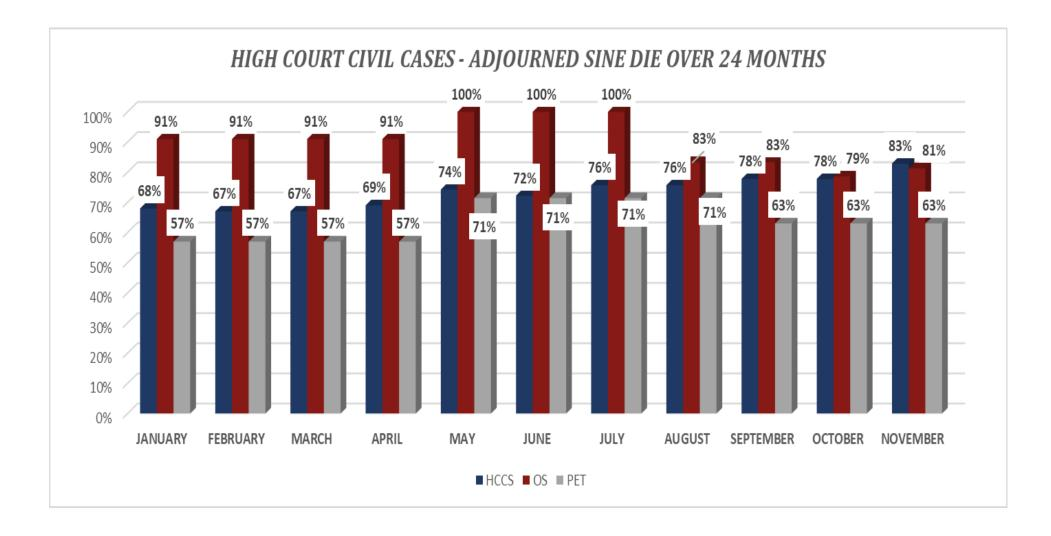
## Ageing List is calculated:

Active cases	Adjourned Sine Die (ASD) cases
Active cases over 24 months x 100% Total Active cases	ASD cases over 24 months x 100% Total ASD cases

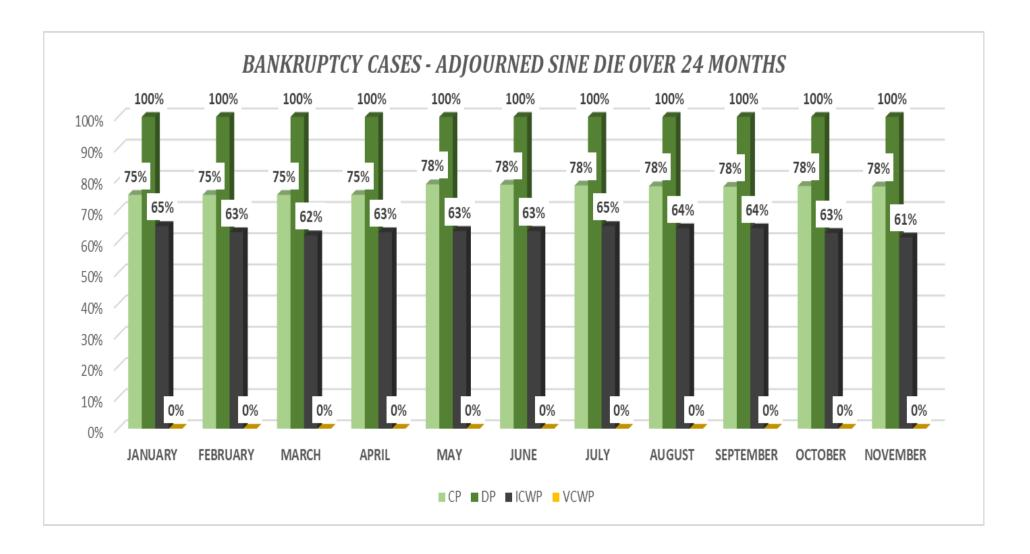
This measurement indicates that the higher the percentage of ageing list, the higher the backlog of caseloads over 24 months that the court has.

Note:- \*adjourned sine die cases are cases still in progress but without assigning a day for a further meeting or hearing due to several factors / circumstances.

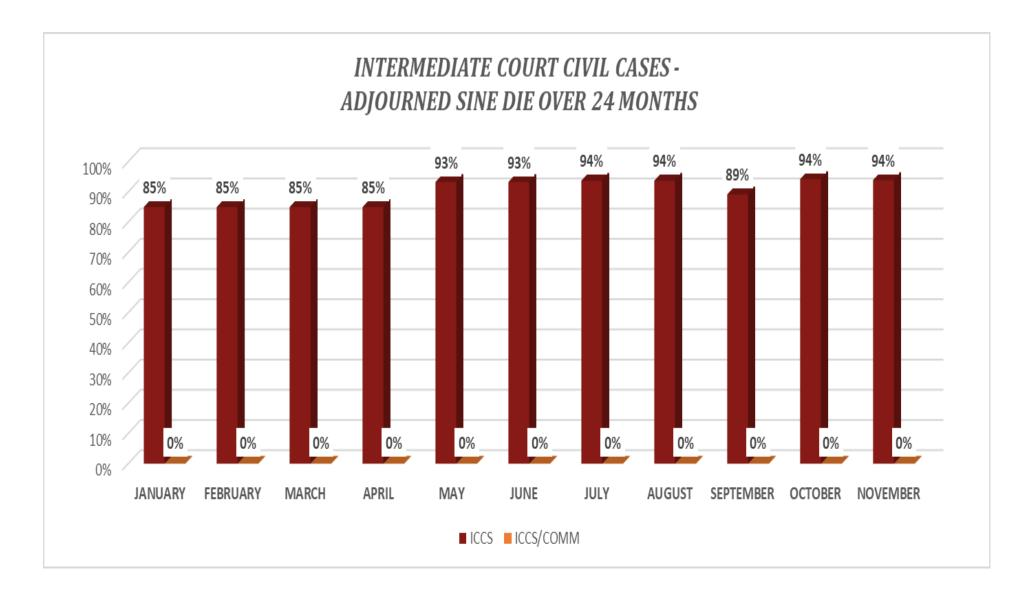
## **AGEING LIST 2019**



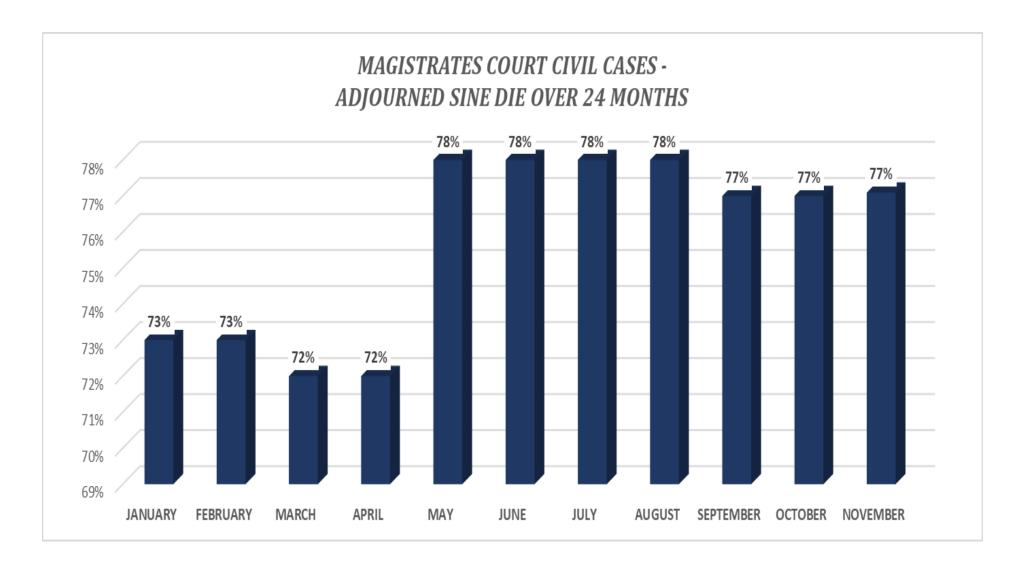
	JANUARY	FEBRUARY	MARCH	APRIL	MAY	JUNE	JULY	AUGUST	SEPTEMBER	OCTOBER	NOVEMBER
HCCS	19	20	24	25	26	26	28	28	28	28	29
OS	10	10	10	10	10	10	10	10	10	11	13
PET	4	4	4	4	5	5	5	5	5	5	5



	JANUARY	FEBRUARY	MARCH	APRIL	MAY	JUNE	JULY	AUGUST	SEPTEMBER	OCTOBER	NOVEMBER
СР	957	975	1002	1031	1098	1106	1124	1146	1171	1226	1268
DP	11	11	12	11	12	12	13	14	15	18	17
ICWP	26	26	26	26	26	26	26	27	27	27	27
VCWP	0	0	0	0	0	0	0	0	0	0	0



	JANUARY	FEBRUARY	MARCH	APRIL	MAY	JUNE	JULY	AUGUST	SEPTEMBER	OCTOBER	NOVEMBER
ICCS	23	23	23	23	28	28	30	30	33	33	31
ICCS/COMM	0	0	0	0	0	0	0	0	0	0	0



	JANUARY	FEBRUARY	MARCH	APRIL	MAY	JUNE	JULY	AUGUST	SEPTEMBER	OCTOBER	NOVEMBER
MCCS	815	763	827	834	903	909	914	916	931	939	949