

Methodology:

The age of the **active cases** and **adjourned sine die cases*** = cases that are currently on-going for over 24 months before the Court, measured as the number of days from filing to the time of measurement.

The Court is monitoring both civil and criminal matters from all level of court, below is the list of cases included in the monitoring of ageing list;

Civil Cases	Criminal Cases					
Court of Appeal Civil (COACV)	Court of Appeal Criminal (COACM)					
High Court Civil Appeal (HACV)	High Court Criminal Appeal (HACM)					
High Court Civil Suit (HCCS)	High Court Criminal Trial (HCCT)					
Originating Summon (OS)	Criminal Motion (CM)					
Originating Motion (OM)	Intermediate Court Criminal Trial (ICCT)					
Intermediate Court Civil Suit (ICCS)	Magistrates Court Criminal Trial (MCCT)					
Intermediate Court Civil Suit – Commercial	Road Traffic Arrest (RTA)					
(ICCS/COM)						
Magistrates Court Civil Suit (MCCS)						
Bankruptcy:						
a. Creditors Petition (BCY/CP)						
b. Debtors Petition (BCY/DP)						
c. Involuntary Company Winding Up						
(BCY/ICWP)						
d. Voluntary Company Winding Up						
(BCY/VCWP)						

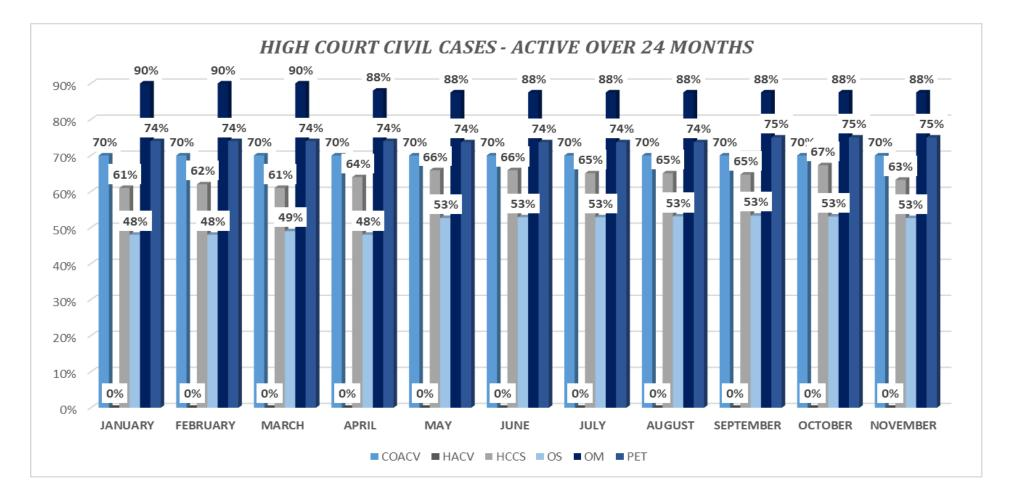
Ageing List is calculated:

Active cases	Adjourned Sine Die (ASD) cases
Active cases over 24 months x 100%	ASD cases over 24 months x 100%
Total Active cases	Total ASD cases

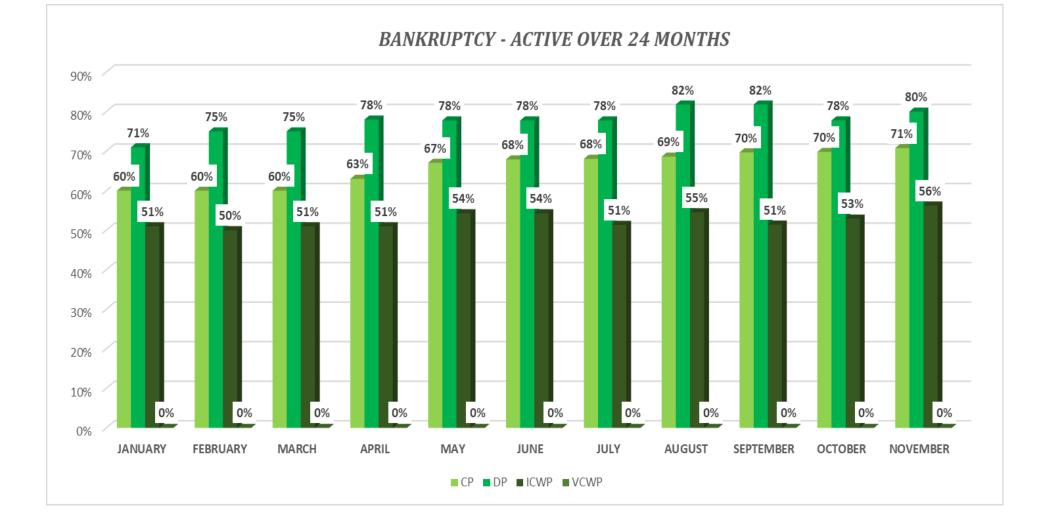
This measurement indicates that the higher the percentage of ageing list, the higher the backlog of caseloads over 24 months that the court has.

Note:- *adjourned sine die cases are cases still in progress but without assigning a day for a further meeting or hearing due to several factors / circumstances.

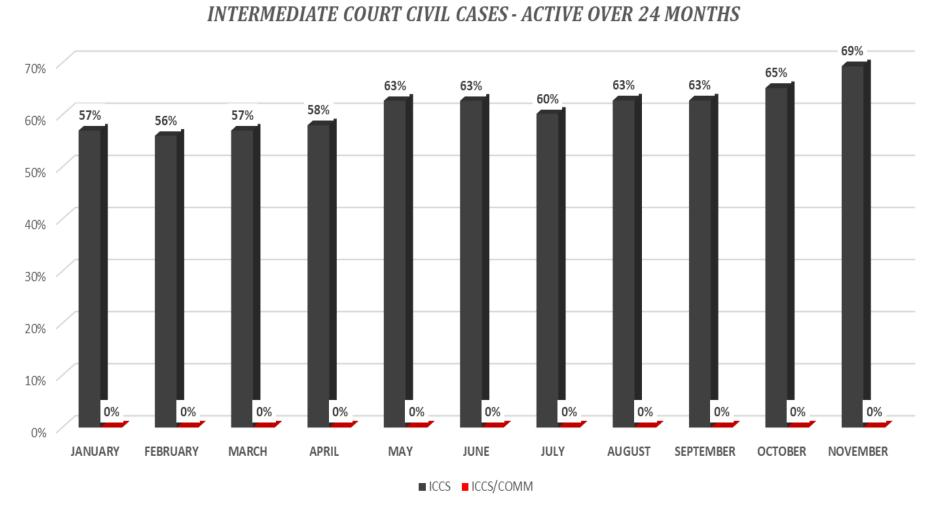
AGEING LIST FOR 2019



	JANUARY	FEBRUARY	MARCH	APRIL	MAY	JUNE	JULY	AUGUST	SEPTEMBER	OCTOBER	NOVEMBER
COACV	14	14	14	14	14	28	14	14	14	14	14
HACV	0	0	0	0	0	0	0	0	0	0	0
HCCS	122	123	113	113	118	232	108	108	110	105	93
OS	105	106	109	109	119	240	120	120	121	121	120
ОМ	9	9	9	7	7	14	7	7	7	7	7
PET	42	42	42	42	42	84	42	42	42	42	42

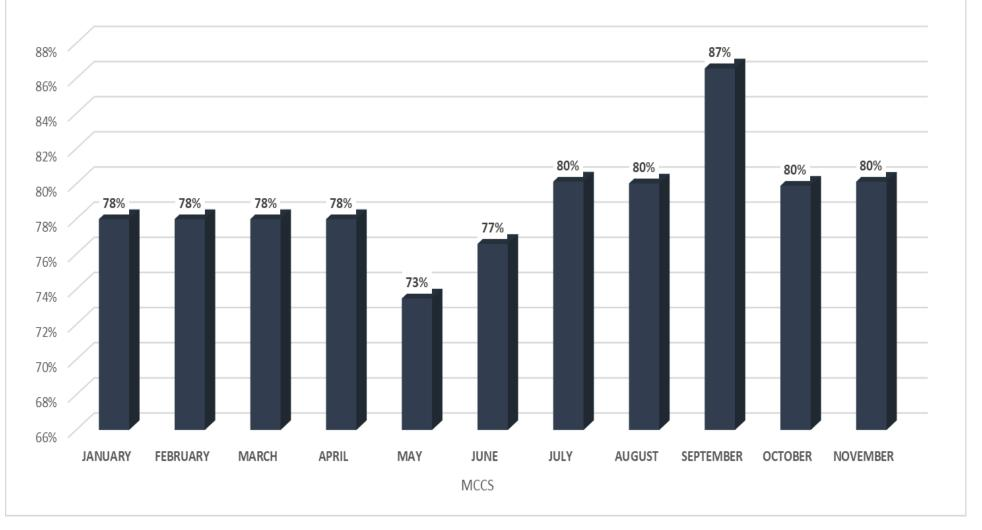


	JANUARY	FEBRUARY	MARCH	APRIL	MAY	JUNE	JULY	AUGUST	SEPTEMBER	OCTOBER	NOVEMBER
СР	877	882	883	959	1022	2104	1081	1095	1129	1119	1138
DP	5	6	6	7	7	14	7	9	9	7	8
ICWP	18	18	18	18	19	38	19	18	18	18	18
VCWP	0	0	0	0	0	0	0	0	0	0	0



	JANUARY	FEBRUARY	MARCH	APRIL	MAY	JUNE	JULY	AUGUST	SEPTEMBER	OCTOBER	NOVEMBER
ICCS	85	82	85	70	69	138	56	59	57	43	52
ICCS/COMM	0	0	0	0	0	0	0	0	0	0	0

MAGISTRATES COURT CIVIL CASES - ACTIVE OVER 24 MONTHS



	JANUARY	FEBRUARY	MARCH	APRIL	MAY	JUNE	JULY	AUGUST	SEPTEMBER	OCTOBER	NOVEMBER
MCCS	2152	2158	2160	2160	1502	2696	2804	2814	1941	2254	2266